

# STORA ELLIPSE THE POLYPROPYLENE DRAINAGE CHANNELS

B125 - C250





# **LOAD CLASS**

# according EN1433:2005

The indications A15, B125, C250, D400, E600 or F900 measure the level of test resistance expressed in kN that is statically transmitted to the element being studied under laboratory conditions. For example, grid class C250 means that it transmits a strength of 250kN applied in accordance with EN 1433:2005.

CLASS A 5

Areas which can only be used by pedestrians and cyclist, and similar A 15 areas such as green spaces.





Footways, pedestrian areas and comparable areas, private car parks or car parking decks.



I C 250

Kerb sides and non-trafficked areas of hard shoulders and similar.



D 400

Load traffic lanes (including pedestrian streets), hard shoulders and parking areas, for all types of road vehicles. Only longitudinal use, never transverse direction.



Areas subjected to high wheel loads. Only longitudinal use, never transverse direction.



CLASS **F 900** 

Areas subjected to especially high wheel loads (e.g. aircraft pavements). Only longitudinal use, never transverse direction.





THE POLYPROPYLENE DRAINAGE CHANNELS



**STORA-DRAIN** 

B125 / C250 P






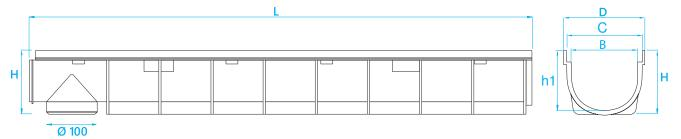
Polypropylene clip for polyamide

slotted gratting

#### THE POLYPROPYLENE DRAINAGE CHANNELS



#### **ELLIPSE 100**



B125

STORA-DRAIN

**CHANNEL + GRATING** 



■ clipped

- polyamide slotted grating
- slots 7mm


B=100, C=120, D=130	н	h1	Vert. outlet on channel	hydraulic capacity	KG	units per pallet	waterway area	Article number
channel L=1m	110	98	Ø 100	(2x) 11,80 L/sec	2,80	45	(2x) 1,80 dm <sup>2</sup>	S6500451
channel L=1m	110	98	Ø 100	(2x) 11,80 L/sec	2,80	72	(2x) 1,80 dm <sup>2</sup>	S6500453

C250

STORA-DRAIN

100

CHANNEL + GRATING



- anchorage screw
- ductile iron slotted grating "S"
- slots 10mm

B=100, C=120, D=130	н	h1	Vert. outlet on channel	hydraulic capacity	KG	units per pallet	waterway area	Article number
channel L=1m	110	98	Ø 100	(2x) 6,10 L/sec	9,40	72	(2x) 1,60 dm <sup>2</sup>	S6100100

**C250** 

#### STORA-DRAIN


CHANNEL + NARROW SLEEVE COVER

1000	
5200	
March.	

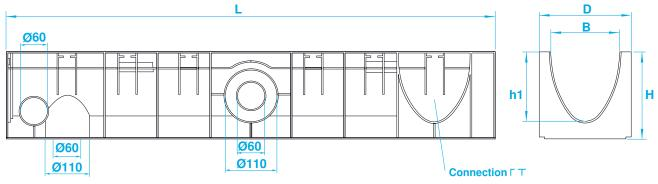
- Ġ.
  - without fixation
  - polypropylene narrow sleeve cover
  - slots 12mm

B=100, C=120, D=130	н	h1	Vert. outlet on channel	hydraulic capacity	KG	units per pallet	waterway area	Article number
channel L=1m	110	98	Ø 100	(2x) 4,33 L/sec	2,40	56	(2x) 0,66 dm <sup>2</sup>	S6500455





## **ELLIPSE 150**



B125

STORA-DRAIN

**150** 

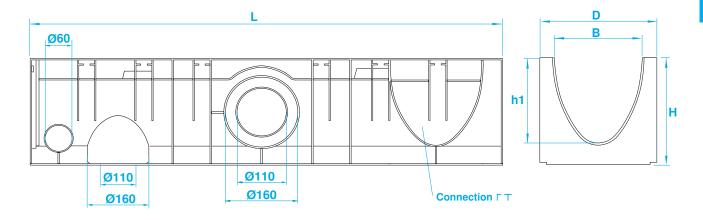
CHANNEL + GRATING



- - anchorage screwductile iron slotted grating "S"

B=150 D=200	н	h1	Vert. outlet on channel	side outlet on channel	hydraulic capacity	KG	units per pallet	waterway area	Article number
channel L=1m	185	145	Ø 60 - Ø 110	Ø 60 - Ø 110	(2x) 21,00 L/sec	14,30	30	(2x) 3,20 dm <sup>2</sup>	S6100160

### **ELLIPSE 200**



STORA-DRAIN

200

CHANNEL + GRATING





- anchorage screwductile iron slotted grating "S"
- slots 12mm

B=200 D=250	н	h1	Vert. outlet on channel	side outlet on channel	hydraulic capacity	KG	units per pallet	waterway area	Article number
channel L=1m	235		Ø 110 - Ø 160	Ø 110 - Ø 160	(2x) 28,25 L/sec	14,20	24	(2x) 4,30 dm <sup>2</sup>	S6100210






# **ENDCAP\***

н	Article number	KG
110	S6500420	0,10
110	S6500420B (box of 20 pcs)	2,00



# **CONNECTION PIPE\***

Diameter	Article number	KG
Ø 100	S6500422	0,10

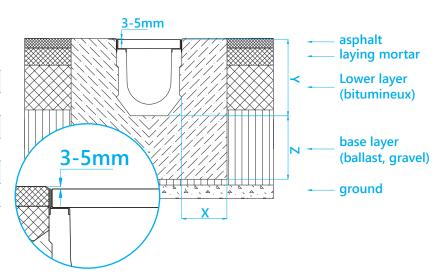


# **INSTALLATION INSTRUCTIONS**

#### **INSTALLATION EXAMPLE - ASPHALT**

#### **CLASS A15 / B125 / C250**

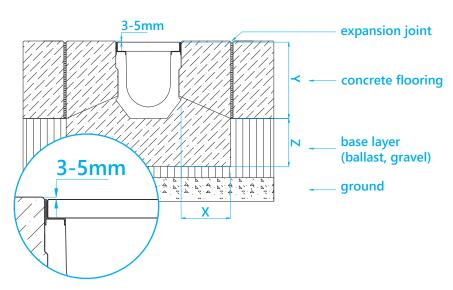
Load Class ac	: PN EN 1433	A15	B125	C250
Minimum compressive	DIN 1045-2	B15	B15	B25
concrete strength to:	DIN EN 206-01	C12/15	C12/15	C20/25
	X (mm)	≥ 100	≥ 100	≥ 150
Dimensions	Y (mm)	Upper pa	art of pocke	t anchor
	Z (mm)	≥ 100	≥ 100	≥ 150



#### **INSTALLATION EXAMPLE - CONRETE**

#### **CLASS A15 / B125 / C250**

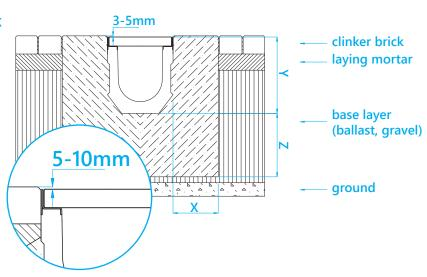
Load Class ac	: PN EN 1433	A15	B125	C250
Minimum compressive	DIN 1045-2	B15	B15	B25
concrete strength to:	DIN EN 206-01	C12/15	C12/15	C20/25
	X (mm)	≥ 100	≥ 100	≥ 150
Dimensions	Y (mm)	Upper pa	art of pocke	t anchor
	Z (mm)	≥ 100	≥ 100	≥ 150



#### **INSTALLATION EXAMPLE - CLINKER BRICK**

#### CLASS A15 / B125 / C250

Load Class ac	: PN EN 1433	A15	B125	C250
Minimum compressive	DIN 1045-2	B15	B15	B25
concrete strength to:	DIN EN 206-01	C12/15	C12/15	C20/25
	X (mm)	≥ 100	≥ 100	≥ 150
Dimensions	Y (mm)	Upper pa	art of pocke	t anchor
	Z (mm)	≥ 100	≥ 100	≥ 150







# STORA-DRAIN is part of the BSI group

(owned by the Belgian Ide family). The following companies are part of the group:













#### fondatel.com

FONDATEL is a Belgian foundry offering a wide range of high quality products with references in Belgium and France among others. A very large stock and an efficient logistical organisation result in very short delivery times. Resolutely focused on innovation, FONDATEL regularly offers new products that meet the expectations of clients and public works companies.

#### hermelock.be

The composition, however, consists of composite materials, which makes the products extremely light compared to their volume.

As a result, they are very easy to handle and can be placed by one person

T FONDATE

# bsibelgium.be

BSI producer of pvc pipes (range from sewerage up to sanitary and rain water disposal, and pipes in polyethylene, cable trays and electrical conduits); IMCOMA s.a.
Zwaarveld 32
9220 Hamme, Belgium
Phone +32 (0)52 499 899
info@imcoma.com







www.stora-drain.be